

HYBRID PARITY (SUPER) INVERTER



DATASHEET

SUNSYNK-3.6K-SG01/03LP1, SUNSYNK-3.6K-SG02LP1, SUNSYNK-5K-SG01/03LP1, SUNSYNK-5K-SG02LP1, SUNSYNK-8K-SG01LP1, SUNSYNK-8K-SG02LP1

> Global Tech China Ltd, 3 Floor, Wai Yip Industrial Building. 171 Wai Yip Street, Kwun Tong, Kowloon, Hong Kong. Tel: +852 2884 4318 Fax: +8522884 4816 www.sunsynk.com / sales@globaltech-china.com www.globaltechhk.com

All models fall into two cabinet / PCB types 3.6kW / 5.5kW (Small) and 8.8kW (Large):

5.5kW Type:

SUNSYNK-3.6K-SG01/03LP1 SUNSYNK-3.6K-SG02LP1 SUNSYNK-5K-SG01/03LP1 SUNSYNK-5K-SG02LP1

8.8kW Type

SUNSYNK-8K-SG01LP1 SUNSYNK-8K-SG02LP1





3.6kW / 5.5kW

8.8kW

INDEX

1. PRODUCT INTRODUCTION	4
1.1. SYSTEM OVERVIEW	4
2. TECHNICAL SPECIFICATIONS	6
2.1. SYSTEM DIAGRAM	13
3. OPERATION	14
3.1. DISPLAY 3.2. SWITCHING ON/OFF	14 15
3.3. HOME PAGE	15
3.4. STATUS PAGE	16
3.5. SYSTEM FLOW PAGE	17
3.6. ADVANCED SETTINGS FOR PARALLELING INVERTERS	18
3.7. SOLAR POWER GENERATED	20
3.8. GRID POWER	21

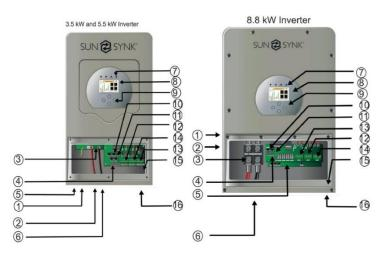


PRODUCT INTRODUCTION

1. PRODUCT INTRODUCTION

The Sunsynk Single-Phase Hybrid Inverter is a highly efficient power management tool that allows the user to hit those 'parity' targets by managing power-flow from multiple sources such as solar, mains power (grid) and generators, and then effectively storing and releasing power as and when utilities require.

1.1. System Overview



- 1. PV isolator
- 2. Power ON/OFF
- 3. Battery input connectors
- 4. I/O Ports
- 5. MPPT 1 and MPPT 2 inputs
- 6. Battery cable compression gland
- 7. Inverter LED indicators
- 8. LCD display
- 9. Function buttons
- 10. RS485 port
- 11. CAN bus port
- 12. Generator / Aux IN/OUT
- 13. On-grid inverter
- 14. Load off-grid inverter
- 15. Ground connection
- 16. Data logger

INTERACTIVE

- Easy and simple to understand display
- Supporting Wi-Fi or GSM monitoring
- Visual power flow screen
- Smart settable 3-stage MPPT charging for optimized battery performance
- Auxiliary load function
- Parallel / multi invert function grid-tied and off-grid

COMPATIBLE

- Compatible with main electrical grid voltages or power generators
- Compatible with wind turbines
- 220V single phase, pure sinewave inverter
- Self-consumption and feed-in to the grid
- Auto restart while AC is recovering
- Auto earth bond feature (Via a relay)

CONFIGURABLE

- Fully programmable controller
- Programmable supply priority for battery or grid
- Programmable multiple operation modes: on-grid/off-grid & UPS
- Configurable battery charging current/voltage based on applications by LCD setting
- Configurable AC / solar / generator charger priority by LCD setting

SECURE

- Overload/over-temperature/short-circuit protection
- Smart battery charger design for optimized battery protection
- Limiting function installed to prevent excess power overflow to grid

APPLICATIONS

- Marine (vessel power management)
- Power shedding (home/office/factory)
- UPS (fuel-saving systems)
- Remote locations with solar and wind generators
- Building sites
- Military locations
- Telecommunication



TECHNICAL SPECIFICATIONS

2. TECHNICAL SPECIFICATIONS

■ SUNSYNK-3.6K-SG01/03LP1

Model	SUNSYNK-3.6K-SG01/03LP1	
Battery Input Data		
Battery Type	Lead-acid or Lithium-ion	
Battery Voltage Range	40~60V	
Max. Charging Current	90A	
Max. Discharging Current	90A	
Charging Curve	3 Stages/Equalisation	
External Temperature Sensor	Optional	
Charging Strategy for Li-Ion	•	
Battery	Self-Adaptation to BMS	
PV String Input Data		
Max. DC Input Power	4680W	
PV Input Voltage	370V (100V~500V)	
MPPT Range	125~425V	
Full Load DC Voltage Range	240~425V	
Start-up Voltage	150V	
PV Input Current	11A	
No. of MPPT Trackers	2	
No. of Strings Per MPPT Tracker	1+1	
AC Output Data		
Rated AC Output and UPS	3600//	
Power	3600W	
Max. AC Power	3960W	
Peak Power (off-grid)	2 times of rated power, 10 S	
AC Output Rated Current	15.7A	
Max AC Output Current	18A	
Max Continuous AC Passthrough	35A	
Power Factor	0.8 leading to 0.8 lagging	
Output Frequency and Voltage	50/60Hz; 220/230/240Vac (single phase)	
Grid Type	Single Phase	
Current Harmonic Distortion	THD<3% (Linear load<1.5%)	
Efficiency		
Max. Efficiency	97.60%	
MPPT Efficiency	96.50%	
Euro Efficiency	99.90%	
Protection		
PV Input Lightning Protection	Integrated	
Anti-islanding Protection	Integrated	
PV String Input Reverse Polarity	Integrated	
Protection	, and the second	
Insulation Resistor Detection	Integrated	
Residual Current Monitoring Unit	Integrated	

Output Over Current Protection	Integrated	
Output Shorted Protection	Integrated	
Output Over Voltage Protection	Integrated	
Certifications and Standards		
Grid Regulation	VDE 0126, AS4777, NRS2017, G98, G99, IEC61683, IEC62116, IEC61727, RD1699:2011, XP C15-712-3:2019-05	
Safety Regulation	IEC62109-1, IEC62109-2	
EMC	EN61000-6-1, EN61000-6-3	
General Data		
Operating Temperature Range	-25~60°C, >45°C Derating	
Cooling	Natural Cooling	
Noise	<30dB	
Communication with BMS	RS485; CAN	
Weight	20.5kg	
Size (Length x Width x Height)	580 x 330 x 208 mm	
Protection Degree	IP65	
Warranty	5 years	

■ SUNSYNK-3.6K-SG02LP1

Model	SUNSYNK-3.6K-SG02LP1	
Battery Input Data		
Battery Type	Lead-acid or Lithium-ion	
Battery Voltage Range (V)	40~60V	
Max. Charging Current (A)	90A	
Max. Discharging Current (A)	90A	
Charging Curve	3 Stages/Equalisation	
External Temperature Sensor	Optional	
Charging Strategy for Li-lon Battery	Self-Adaptation to BMS	
PV String Input Data		
Max. DC Input Power (W)	7000W	
Voc Max. (V)	500V	
MPPT Range (V)	125~425V	
Full Load DC Voltage Range (V)	240~425V	
Start-up Voltage (V)	150V	
PV Input Current (A)	11A+11A	
No. of MPPT Trackers	2	
No. of Strings Per MPPT Tracker	1+1	
AC Output Data		
Rated AC Output and UPS	3600W	
Power (W) Max. AC Power (W)	30C0M	
. ,	3960W	
Peak Power (off-grid)	2 times of rated power, 10 S	
AC Output Rated Current (A) Max AC Output Current (A)	15.7A 18A	
	IŏA	
Max Continuous AC Passthrough (A)	35A	

Power Factor	0.8 leading to 0.8 lagging	
Output Frequency and Voltage	50/60Hz; 220/230/240Vac (single phase)	
Grid Type	Single Phase	
Current Harmonic Distortion	THD<3% (Linear load<1.5%)	
Efficiency		
Max. Efficiency	97.60%	
MPPT Efficiency	96.50%	
Euro Efficiency	99.90%	
Protection		
PV Input Lightning Protection	Integrated	
Anti-islanding Protection	Integrated	
PV String Input Reverse Polarity Protection	Integrated	
Insulation Resistor Detection	Integrated	
Residual Current Monitoring Unit	Integrated	
Output Over Current Protection	Integrated	
Output Shorted Protection	Integrated	
Output Over Voltage Protection	Integrated	
Certifications and Standards		
Grid Regulation	VDE 0126, AS4777, NRS2017, G98, G99, IEC61683, IEC62116, IEC61727, RD1699:2011, XP C15-712-3:2019-05	
Safety Regulation	IEC62109-1, IEC62109-2	
EMC	EN61000-6-1, EN61000-6-3	
General Data		
Operating Temperature Range (°C)	-25~60°C, >45°C Derating	
Cooling	Natural Cooling	
Noise (dB)	<30	
Communication with BMS	RS485; CAN	
Weight (kg)	20.5	
Size (Length x Width x Height)	580 x 330 x 208 mm	
Protection Degree	IP65	
Installation Style	Wall-mounted	

■ SUNSYNK-5K-SG01/03LP1

Model	SUNSYNK-5.5K-SG01/03LP1		
Battery Input Data			
Battery Type	Lead-acid or Lithium-ion		
Battery Voltage Range	40~60V		
Max. Charging Current	120A		
Max. Discharging Current	120A		
Charging Curve	3 Stages/Equalisation		
External Temperature Sensor	Optional		
Charging Strategy for Li-Ion Battery	Self-Adaptation to BMS		
PV String Input Data			
Max. DC Input Power	6500W		

MPPT Range	PV Input Voltage	370V (100V~500V)	
Full Load DC Voltage Range			
Start-up Voltage			
PV Input Current 11A+11A No. of MPPT Trackers 2			
No. of MPPT Trackers 2 No. of Strings Per MPPT Tracker 1+1 AC Output Data 1+1 Rated AC Output and UPS Power 55000W Max. AC Power 5500W Peak Power (off-grid) 2 times of rated power, 10 S AC Output Rated Current 21.7A Max AC Output Current 25A Max Continuous AC Passthrough 35A Power Factor 0.8 leading to 0.8 lagging Output Frequency and Voltage 50/60Hz; 220/230/240Vac (single phase) Grid Type Single Phase Current Harmonic Distortion THD<3% (Linear load<1.5%)	·		
No. of Strings Per MPPT Tracker			
Rated AC Output and UPS Power Max. AC Power Feak Power (off-grid) AC Output Rated Current Max AC Output Current AX AC Output Current AX AC Output Rated Current AX AC Output Rated Current AX AC Output Current S5A Max Continuous AC Passthrough Power Factor Output Frequency and Voltage Grid Type Single Phase Current Harmonic Distortion Ffficiency Max. Efficiency Max. Efficiency By 97.60% MPPT Efficiency PV Input Lightning Protection Anti-islanding Protection Anti-islanding Protection Integrated PV String Input Reverse Polarity Protection Insulation Resistor Detection Insulation Resistor Detection Assistor Detection Curput Over Current Protection Output Over Voltage Protection Certifications and Standards VDE 0126, AS4777, NRS2017, G98, G99, IEC61683, IEC62109-1, IEC62109-2 EMC ENGENDARY ENGELOPM VDE 0126, AS4777, NRS2017, G98, G99, IEC61683, IEC62191-1, IEC62109-2 EMC ENGELOPM ENGELOPM VDE 0126, AS4777, NRS2017, G98, G99, IEC61683, IEC62109-1, IEC62109-2 EMC ENGELOPM ENGELOPM VDE 0126, AS4777, NRS2017, G98, G99, IEC61683, IEC62191-1, IEC62109-2 EMC ENGELOPM-1, ENGELOPM-2 EMC ENGELOPM-1, ELGGELOPM-2 EMC ENGELOPM-1, ELGGELOPM-2 EMC ENGELOPM-1, ELGGELOPM-2 EMC ENGELOPM-1, ELGGELOPM-2 EMC ENGELOPM-1, ELGGELOPM-3 Fan Noise Cooling Fan Noise Cooling Fan Noise S256 CLength x Width x Height) S80 x 330 x 208 mm			
Rated AC Output and UPS	<u> </u>	111	
Power Succession			
Max. AC Power 5500W Peak Power (off-grid) 2 times of rated power, 10 S AC Output Rated Current 21.7A Max AC Output Current 25A Max Continuous AC Passthrough 35A Power Factor 0.8 leading to 0.8 lagging Output Frequency and Voltage 50/60Hz; 220/230/240Vac (single phase) Grid Type Single Phase Current Harmonic Distortion THD<3% (Linear load<1.5%)	•	5000W	
Peak Power (off-grid) 2 times of rated power, 10 S AC Output Rated Current 21.7A Max AC Output Current 25A Max Continuous AC Passthrough 35A Power Factor 0.8 leading to 0.8 lagging Output Frequency and Voltage 50/60Hz; 220/230/240Vac (single phase) Grid Type Single Phase Current Harmonic Distortion THD<3% (Linear load<1.5%)		5500W	
AC Output Rated Current			
Max AC Output Current 25A Max Continuous AC Passthrough 35A Power Factor 0.8 leading to 0.8 lagging Output Frequency and Voltage 50/60Hz; 220/230/240Vac (single phase) Grid Type Single Phase Current Harmonic Distortion THD<3% (Linear load<1.5%)	` • /	•	
Max Continuous AC Passthrough 35A Power Factor 0.8 leading to 0.8 lagging Output Frequency and Voltage 50/60Hz; 220/230/240Vac (single phase) Grid Type Single Phase Current Harmonic Distortion THD<3% (Linear load<1.5%)			
Power Factor 0.8 leading to 0.8 lagging Output Frequency and Voltage 50/60Hz; 220/230/240Vac (single phase) Grid Type Single Phase Current Harmonic Distortion THD<3% (Linear load<1.5%) Efficiency Max. Efficiency 97.60% MPPT Efficiency 96.50% Euro Efficiency 99.90% Protection PV Input Lightning Protection Integrated Anti-islanding Protection Integrated PV String Input Reverse Polarity Protection Integrated Insulation Resistor Detection Integrated Output Over Current Monitoring Unit Integrated Output Shorted Protection Integrated Output Over Voltage Protection Integrated Output Over Voltage Protection Integrated Certifications and Standards VDE 0126, AS4777, NRS2017, G98, G99, IEC61683, IEC62116, IEC61727, RD1699:2011, XP C15-712-3:2019-05 Safety Regulation IEC62109-1, IEC62109-2 EMC EN61000-6-1, EN61000-6-3 General Data Cooling Fan Operating Temperature Range </td <td></td> <td></td>			
Output Frequency and Voltage Grid Type Single Phase Current Harmonic Distortion Efficiency Max. Efficiency Max. Efficiency MPPT Efficiency Protection PV Input Lightning Protection Anti-islanding Protection PV String Input Reverse Polarity Protection Insulation Resistor Detection Residual Current Monitoring Unit Output Over Current Protection Output Over Voltage Protection Certifications and Standards Grid Regulation Grid Regulation EMC Safety Regulation EMC General Data Overating Type Single Phase THD-3% (Linear load<1.5%) BTD-3% (Linear load<1.5%) FTD-3% (Linear load<1.5%) Integrated Integrated Integrated Integrated Integrated Integrated Output Over Current Protection Integrated VDE 0126, AS4777, NRS2017, G98, G99, IEC61683, IEC62116, IEC61727, RD1699:2011, XP C15-712-3:2019-05 Safety Regulation FEC62109-1, IEC62109-2 EMC FMC FMC Feneral Data Operating Temperature Range Cooling Fan Noise SaddB Communication with BMS RS485; CAN Weight Size (Length x Width x Height) S80 x 330 x 208 mm			
Grid Type Single Phase Current Harmonic Distortion THD<3% (Linear load<1.5%) Efficiency Max. Efficiency 97.60% MPPT Efficiency 99.90% Fure Efficiency 99.90% Protection PV Input Lightning Protection Integrated Anti-islanding Protection Integrated PV String Input Reverse Polarity Protection Insulation Resistor Detection Integrated Residual Current Monitoring Unit Integrated Output Over Current Protection Integrated Output Over Voltage Protection Certifications and Standards VDE 0126, AS4777, NRS2017, G98, G99, IEC61683, IEC62116, IEC621727, RD1699:2011, XP C15-712-3:2019-05 Safety Regulation IEC62109-1, IEC62109-2 EMC EN61000-6-1, EN61000-6-3 General Data Operating Temperature Range -25~60°C, >45°C Derating Cooling Fan Noise <30dB Communication with BMS RS485; CAN Weight Size (Length x Width x Height) 580 x 330 x 208 mm			
Current Harmonic Distortion Efficiency Max. Efficiency MPPT Efficiency Euro Efficiency PV Efficiency PV Input Lightning Protection Anti-islanding Protection PV String Input Reverse Polarity Protection Insulation Resistor Detection Residual Current Monitoring Unit Output Over Current Protection Output Over Voltage Protection Certifications and Standards Grid Regulation Safety Regulation EMC Departing Temperature Range Cooling PV DE 0126, AS4777, NRS2017, G98, G99, IEC61683, IEC62109-1, IEC62109-2 EMC ENG ENG ENG Cooling Fan Noise Sayes Size (Length x Width x Height) P7.60% 97.60% 97.60% 97.60% 96.50% 96.50% 96.50% 99.90% Protection Integrated Integrated Integrated Integrated Integrated Integrated VDE 0126, AS4777, NRS2017, G98, G99, IEC61683, IEC62116, IEC61727, RD1699:2011, XP C15-712-3:2019-05 ENG ENG ENG ENG ENG Sayes			
Efficiency Max. Efficiency Max. Efficiency MPPT Efficiency Buro Efficiency Protection PV Input Lightning Protection Anti-islanding Protection Anti-islanding Protection PV String Input Reverse Polarity Protection Insulation Resistor Detection Insulation Resistor Detection Residual Current Monitoring Unit Output Over Current Protection Output Over Voltage Protection Output Over Voltage Protection Certifications and Standards Grid Regulation Figure Stafety Regu			
Max. Efficiency 97.60% MPPT Efficiency 96.50% Euro Efficiency 99.90% Protection PV Input Lightning Protection Integrated Anti-islanding Protection Integrated PV String Input Reverse Polarity Protection Integrated Insulation Resistor Detection Integrated Residual Current Monitoring Unit Output Over Current Protection Integrated Output Shorted Protection Integrated Output Over Voltage Protection Integrated Certifications and Standards VDE 0126, AS4777, NRS2017, G98, G99, IEC61683, IEC62116, IEC62116, IEC61727, RD1699:2011, XP C15-712-3:2019-05 Safety Regulation IEC62109-1, IEC62109-2 EMC EN61000-6-1, EN61000-6-3 General Data Operating Temperature Range -25~60°C, >45°C Derating Cooling Fan Noise <30dB		Trib vo / (Eincar load v 1.0 / 0)	
MPPT Efficiency Euro Efficiency Protection PV Input Lightning Protection Anti-islanding Protection PV String Input Reverse Polarity Protection Insulation Resistor Detection Residual Current Monitoring Unit Output Over Current Protection Output Shorted Protection Output Over Voltage Protection Grid Regulation Grid Regulation Fendament Safety Regulation Safety Regulation Fendament Operating Temperature Range Cooling Noise Communication with BMS RS485; CAN Weight Size (Length x Width x Height) PV String Integrated Integrated Integrated Integrated Integrated VDE 0126, AS4777, NRS2017, G98, G99, IEC61683, IEC62116, IEC61727, RD1699:2011, XP C15-712-3:2019-05 Safety Regulation IEC62109-1, IEC62109-2 EMC EN61000-6-1, EN61000-6-3 General Data Operating Temperature Range Communication with BMS RS485; CAN Weight Size (Length x Width x Height) S580 x 330 x 208 mm		07 60%	
Protection			
Protection PV Input Lightning Protection Anti-islanding Protection PV String Input Reverse Polarity Protection Insulation Resistor Detection Residual Current Monitoring Unit Output Over Current Protection Output Over Voltage Protection Certifications and Standards Grid Regulation General Data Operating Temperature Range Cooling Noise Communication with BMS RS485; CAN Weight String Input Reverse Polarity Integrated Integrated Integrated Integrated Integrated VDE 0126, AS4777, NRS2017, G98, G99, IEC61683, IEC62116, IEC61727, RD1699:2011, XP C15-712-3:2019-05 IEC62109-1, IEC62109-2 ENG EN61000-6-1, EN61000-6-3 Fan Noise S30dB Communication with BMS RS485; CAN Weight S20,5kg Size (Length x Width x Height)	-		
PV Input Lightning Protection Anti-islanding Protection PV String Input Reverse Polarity Protection Insulation Resistor Detection Residual Current Monitoring Unit Output Over Current Protection Output Shorted Protection Output Over Voltage Protection Certifications and Standards Grid Regulation Figure Regulation Safety Regulation EMC EMC Department Protection Figure Residual Current Protection Integrated Output Over Voltage Protection Output Over Voltage Protection Integrated VDE 0126, AS4777, NRS2017, G98, G99, IEC61683, IEC62116, IEC621727, RD1699:2011, XP C15-712-3:2019-05 Safety Regulation IEC62109-1, IEC62109-2 EMC EN61000-6-1, EN61000-6-3 General Data Operating Temperature Range Cooling Fan Noise Noise Noise Communication with BMS RS485; CAN Weight Size (Length x Width x Height) S80 x 330 x 208 mm		33.30 /0	
Anti-islanding Protection PV String Input Reverse Polarity Protection Insulation Resistor Detection Residual Current Monitoring Unit Output Over Current Protection Output Shorted Protection Output Over Voltage Protection Certifications and Standards Grid Regulation Grid Regulation Safety Regulation EC62116, IEC61727, RD1699:2011, XP C15-712-3:2019-05 Safety Regulation IEC62109-1, IEC62109-2 EMC EN61000-6-1, EN61000-6-3 General Data Operating Temperature Range Cooling Fan Noise Communication with BMS RS485; CAN Weight Size (Length x Width x Height) Site integrated Integra		Integrated	
PV String Input Reverse Polarity Protection Insulation Resistor Detection Residual Current Monitoring Unit Output Over Current Protection Output Shorted Protection Output Over Voltage Protection Certifications and Standards Grid Regulation Grid Regulation Find Regulat			
Integrated Int		Integrated	
Residual Current Monitoring Unit Integrated Output Over Current Protection Integrated Output Shorted Protection Integrated Output Over Voltage Protection Integrated Certifications and Standards VDE 0126, AS4777, NRS2017, G98, G99, IEC61683, IEC62116, IEC62116, IEC61727, RD1699:2011, XP C15-712-3:2019-05 Safety Regulation IEC62109-1, IEC62109-2 EMC EN61000-6-1, EN61000-6-3 General Data Operating Temperature Range -25~60°C, >45°C Derating Cooling Fan Noise <30dB		Integrated	
Residual Current Monitoring Unit Integrated Output Over Current Protection Integrated Output Shorted Protection Integrated Output Over Voltage Protection Integrated Certifications and Standards VDE 0126, AS4777, NRS2017, G98, G99, IEC61683, IEC62116, IEC62116, IEC61727, RD1699:2011, XP C15-712-3:2019-05 Safety Regulation IEC62109-1, IEC62109-2 EMC EN61000-6-1, EN61000-6-3 General Data Operating Temperature Range -25~60°C, >45°C Derating Cooling Fan Noise <30dB	Insulation Resistor Detection	Integrated	
Output Over Current Protection Integrated Output Shorted Protection Integrated Output Over Voltage Protection Integrated Certifications and Standards VDE 0126, AS4777, NRS2017, G98, G99, IEC61683, IEC62116, IEC61727, RD1699:2011, XP C15-712-3:2019-05 Safety Regulation IEC62109-1, IEC62109-2 EMC EN61000-6-1, EN61000-6-3 General Data -25~60°C, >45°C Derating Cooling Fan Noise <30dB	Residual Current Monitoring Unit		
Output Shorted Protection Integrated Output Over Voltage Protection Integrated Certifications and Standards VDE 0126, AS4777, NRS2017, G98, G99, IEC61683, IEC62116, IEC621727, RD1699:2011, XP C15-712-3:2019-05 Safety Regulation IEC62109-1, IEC62109-2 EMC EN61000-6-1, EN61000-6-3 General Data Operating Temperature Range -25~60°C, >45°C Derating Cooling Fan Noise <30dB			
Output Over Voltage Protection Integrated Certifications and Standards Grid Regulation VDE 0126, AS4777, NRS2017, G98, G99, IEC61683, IEC62116, IEC62116, IEC61727, RD1699:2011, XP C15-712-3:2019-05 Safety Regulation IEC62109-1, IEC62109-2 EMC EN61000-6-1, EN61000-6-3 General Data -25~60°C, >45°C Derating Cooling Fan Noise <30dB		Integrated	
Certifications and Standards Grid Regulation VDE 0126, AS4777, NRS2017, G98, G99, IEC61683, IEC62116, IEC62116, IEC61727, RD1699:2011, XP C15-712-3:2019-05 Safety Regulation IEC62109-1, IEC62109-2 EMC EN61000-6-1, EN61000-6-3 General Data -25~60°C, >45°C Derating Cooling Fan Noise <30dB			
Grid Regulation VDE 0126, AS4777, NRS2017, G98, G99, IEC61683, IEC62116, IEC62116, IEC61727, RD1699:2011, XP C15-712-3:2019-05 Safety Regulation IEC62109-1, IEC62109-2 EMC EN61000-6-1, EN61000-6-3 General Data Operating Temperature Range -25~60°C, >45°C Derating Cooling Fan Noise <30dB Communication with BMS RS485; CAN Weight 20.5kg Size (Length x Width x Height) 580 x 330 x 208 mm			
Safety Regulation IEC62109-1, IEC62109-2 EMC EN61000-6-1, EN61000-6-3 General Data Operating Temperature Range -25~60°C, >45°C Derating Cooling Fan Noise <30dB	Grid Regulation		
EMC EN61000-6-1, EN61000-6-3 General Data Operating Temperature Range -25~60°C, >45°C Derating Cooling Fan Noise <30dB Communication with BMS RS485; CAN Weight 20.5kg Size (Length x Width x Height) 580 x 330 x 208 mm			
General DataOperating Temperature Range-25~60°C, >45°C DeratingCoolingFanNoise<30dB			
Operating Temperature Range Cooling Fan Noise Communication with BMS Weight Size (Length x Width x Height) -25~60°C, >45°C Derating Fan RS48°C Derating Fan 20.5kg S8485; CAN 20.5kg	EMC		
CoolingFanNoise<30dB	General Data		
Noise <30dB Communication with BMS RS485; CAN Weight 20.5kg Size (Length x Width x Height) 580 x 330 x 208 mm		-25~60°C, >45°C Derating	
Communication with BMSRS485; CANWeight20.5kgSize (Length x Width x Height)580 x 330 x 208 mm	Cooling	Fan	
Weight20.5kgSize (Length x Width x Height)580 x 330 x 208 mm			
Size (Length x Width x Height) 580 x 330 x 208 mm	Communication with BMS	RS485; CAN	
	Weight	20.5kg	
	Size (Length x Width x Height)	580 x 330 x 208 mm	
Protection Degree IP65	Protection Degree	IP65	
Warranty 5 years			

■ SUNSYNK-5K-SG02LP1

Model	SUNSYNK-5.5K-SG02LP1	
Battery Input Data		
Battery Type	Lead-acid or Lithium-ion	
Battery Voltage Range	40~60V	
Max. Charging Current	120A	
Max. Discharging Current	120A	
Charging Curve	3 Stages/Equalisation	
External Temperature Sensor	Optional	
Charging Strategy for Li-Ion	Self-Adaptation to BMS	
Battery	Gell-Adaptation to bivio	
PV String Input Data		
Max. DC Input Power	6500W	
PV Input Voltage	370V (100V~500V)	
MPPT Range	125~425V	
Full Load DC Voltage Range	240~425V	
Start-up Voltage	150V	
PV Input Current	11A+11A	
No. of MPPT Trackers	2	
No. of Strings Per MPPT Tracker	1+1	
AC Output Data		
Rated AC Output and UPS Power	5000W	
Max. AC Power	5500W	
Peak Power (off-grid)	2 times of rated power, 10 S	
AC Output Rated Current	20.8A	
Max AC Output Current	22.0039A	
Max Continuous AC Passthrough	35A	
Power Factor	0.8 leading to 0.8 lagging	
Output Frequency and Voltage	50/60Hz; 220/230/240Vac (single phase)	
Grid Type	Single Phase	
Current Harmonic Distortion	THD<3% (Linear load<1.5%)	
Efficiency		
Max. Efficiency	97.60%	
MPPT Efficiency	97.00%	
Euro Efficiency	99.90%	
Protection		
PV Input Lightning Protection	Integrated	
Anti-islanding Protection	Integrated	
PV String Input Reverse Polarity		
Protection	Integrated	
Insulation Resistor Detection	Integrated	
Residual Current Monitoring Unit	Integrated	
Output Over Current Protection	Integrated	
Output Shorted Protection	Integrated	
Output Over Voltage Protection	Integrated	
Certifications and Standards		

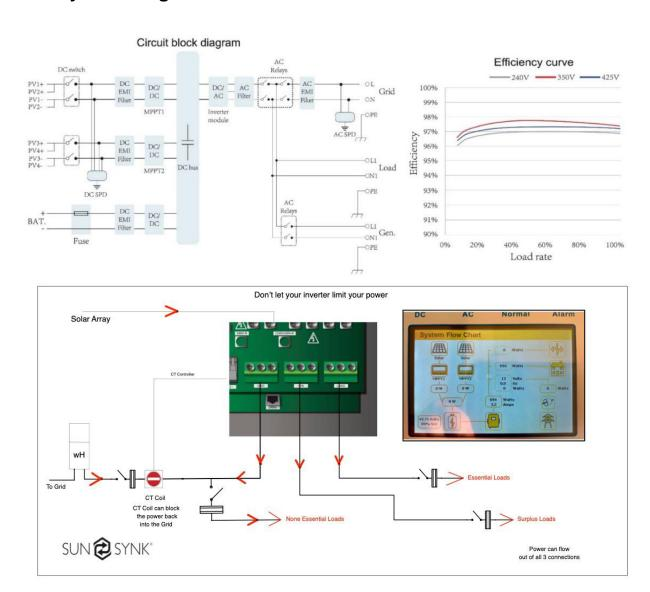
	VDE 0126, AS4777, NRS2017, G98, G99, IEC61683,	
Grid Regulation	IEC62116, IEC61727,	
	RD1699:2011, XP C15-712-3:2019-05	
Safety Regulation	IEC62109-1, IEC62109-2	
EMC	EN61000-6-1, EN61000-6-3	
General Data		
Operating Temperature Range	-25~60°C, >45°C Derating	
Cooling	Fan	
Noise	<30dB	
Communication with BMS	RS485; CAN	
Weight	20.5kg	
Size (Length x Width x Height)	580 x 330 x 208 mm	
Protection Degree	IP65	
Warranty	5 years	

■ SUNSYNK-8K-SG01LP1 and SUNSYNK-8K-SG02LP1

Model	SUNSYNK-8K-SG01LP1 / SUNSYNK-8K-SG02LP1	
Battery Input Data		
Battery Type	Lead-acid or Lithium-ion	
Battery Voltage Range	40~60V	
Max. Charging Current	190A	
Max. Discharging Current	190A	
Charging Curve	3 Stages/Equalisation	
External Temperature Sensor	Optional	
Charging Strategy for Li-Ion Battery	Self-Adaptation to BMS	
PV String Input Data		
Max. DC Input Power	10400W	
PV Input Voltage	370V (100V~500V)	
MPPT Range	125~425V	
Full Load DC Voltage Range	240~425V	
Start-up Voltage	150V	
PV Input Current	22A+22A	
No. of MPPT Trackers	2	
No. of Strings Per MPPT Tracker	2+2	
AC Output Data		
Rated AC Output and UPS Power	8000W	
Max. AC Power	8800W	
Peak Power (off-grid)	2 times of rated power, 10 S	
AC Output Rated Current	33.4A/35A	
Max AC Output Current	36.7A/38.5A	
Max Continuous AC Passthrough	50A	
Output Frequency and Voltage	50/60Hz; 120/240Vac (split phase), 208Vac (2/3), 230Vac (single phase)	
Grid Type	Split phase, 2/3 phase, single phase	
Current Harmonic Distortion	THD<3% (Linear load<1.5%)	
Efficiency		

Max. Efficiency	97.60%	
MPPT Efficiency	96.50%	
Euro Efficiency	99.90%	
Protection		
PV Arc Fault Detection	Integrated (Except European Type)	
PV Input Lightning Protection	Integrated	
Anti-islanding Protection	Integrated	
PV String Input Reverse Polarity Protection	Integrated	
Insulation Resistor Detection	Integrated	
Residual Current Monitoring Unit	Integrated	
Output Over-Current Protection	Integrated	
Output Shorted Protection	Integrated	
Output Over Voltage Protection	Integrated	
Certifications and Standards		
Grid Regulation	UL1741, IEEE1547, RULE21, VDE0126, AS4777, NRS2017, G98, G99, IEC61683, IEC62116, IEC61727	
Safety Regulation	IEC62109-1, IEC62109-2	
EMC	EN61000-6-1, EN61000-6-3, FCC 15 Class B	
General Data		
Operating Temperature Range	-25~60°C, >45°C Derating	
Cooling	Fan	
Noise	<30db	
Communication with BMS	RS485; CAN	
Weight	32kg	
Size (Length x Width x Height)	670 x 420 x 233 mm	
Protection Degree	IP65	
Installation Style	Wall-mounted	

2.1. System Diagram





OPERATION

3. OPERATION

3.1. Display



LED in	dicator	Meaning
DC	Green LED solid light	PV connection normal
AC	Green LED solid light	Grid connection normal
Normal	Green LED solid light	Inverter functioning
Nomiai	Green LLD solid light	normally
Alarm	Red LED solid light	Fault

Function Key	Description
Esc	To exit the previous mode
Up	Increase the value of a setting
Down	Decrease the value of a setting
Enter	Confirm setting change (If not pressed each time the setting will not be saved)

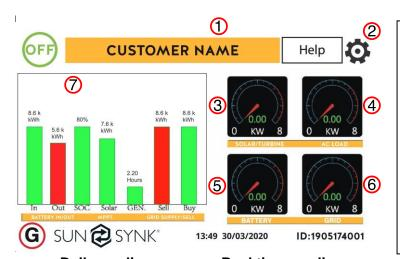
3.2. Switching ON/OFF

Once the inverter has been correctly installed and the batteries have been connected, press the ON/OFF button (located on the left side of the case) to activate the system.

When the system is connected without a battery but connected with either PV or grid and the ON/OFF button is switched off, the LCD will still illuminate (display will show off). In this condition, when switching on the ON/OFF button and selecting 'No Battery', the system can still work.

3.3. Home Page

Press the Esc button any page to access the home page:



Daily readings

Real time readings

- 1. Customer name
- 2. Access settings menu page
- 3. Access solar history
- 4. Access system status page
- 5. Access system status page
- 6. Access grid history
- 7. Access system flow page

What this page displays:

- Total daily power into the battery (kWh).
- Total daily power out of the battery (kWh).
- SOC (State of charge of the battery) (%).
- Total daily solar power produced in (kWh).
- Total hourly usage of the generator (Time).
- Total daily power sold to the grid (kWh).
- Total daily power bought from the grid (kWh).
- Real-time solar power in (kW).
- Real-time load power in (kW).

- Real-time battery charge power in (kW).
- Real-time grid power in (kW).
- Serial number.
- Time date.
- Fault condition.
- Access stats pages.
- Access status page.
- Access fault diagnostic page.

3.4. Status Page

To access the Status page, click on the BATTERY or AC LOAD dial on the Home page.

What this page displays:

- Total solar power produced.
- MPPT 1 power/voltage/current.
- MPPT 2 power/voltage/current.
- Grid power.
- Grid frequency.
- Grid voltage.
- Grid current.
- Inverter power.
- Inverter frequency.
- Inverter voltage.
- Inverter current.
- Load power.
- Load voltage.
- Battery power charge/discharge.
- Battery SOC.
- Battery voltage.
- Battery current.
- Battery temperature.

0 watts 0 Hz 0 Volts 0.0 Amps CT:0Watts LD: 0Watts	0 Watts 0.00 Volts 0.0 Amps
Grid Power	Solar Power 1
0 Watts 0.00 Volts 0.0 Amps	0 Watts 0.00 Volts 0.0 Amps
Load Power	Solar Power 2
	0 Hz 0 Volts 0.0 Amps CT:0Watts LD: 0Watts Grid Power 0 Watts 0.00 Volts 0.0 Amps

Solar Column: Shows total PV (Solar) power at the top and then details of each of the two MPPT's below L1 & L2 voltage.

Grid Column: Shows grid total power, frequency, voltage, and current. When selling power to grid the power is negative. When consuming from the grid the power is positive. If the sign of the grid and HM (home) powers are not the same when the PV is disconnected and the inverter is only taking energy from the grid and using the CT connected to Limit-2, then please reverse the polarity of the CT coil. **Important**: See Section 4.6 ('Connecting the CT coil').

Inverter Column: Showing inverter total power, frequency, L1, L2, voltage, current, and power.

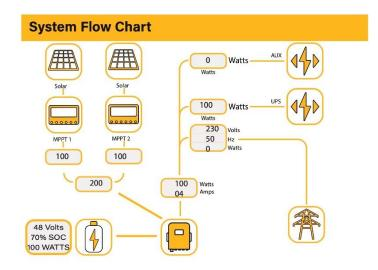
Load Column: Showing total load power, load voltage, and power on L1 and L2.

Battery Column: Showing total power from the battery, battery SOC, battery voltage, battery current (negative means charge, positive means discharge) battery temperature (shows zero if the battery temperature sensor is not connected). DC transformer temperature and AC heatsink temperature (When the temperature reaches 90°C it will display in red and the performance of the inverter will start deteriorating when it reaches

110°C. Subsequently, the inverter will shut down to allow it to cool and reduce its temperature.

3.5. System Flow Page

Access by clicking on the bar chart on the Home Page.

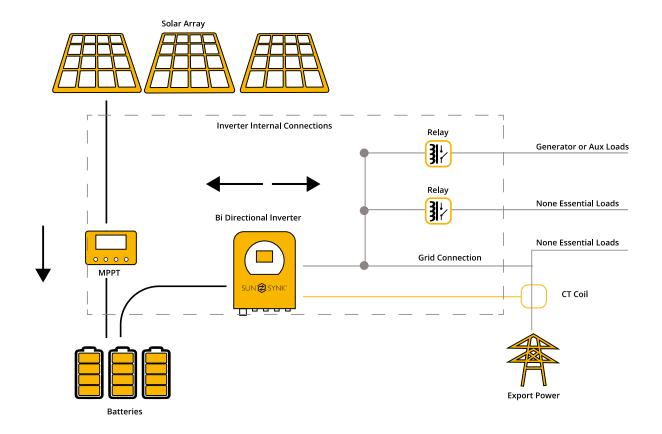


What this page displays:

- The system flow.
- MPPTs power.
- Battery status.
- Power distribution to load or grid.

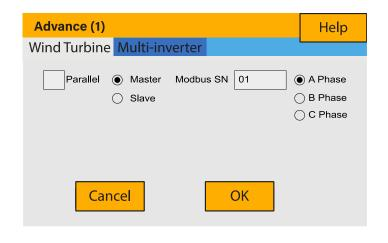
To better understand the functioning of your system, take a look at the figure bellow:

- 1. The PV modules charge the batteries.
- 2. When the batteries reach a specific level (programmable) the battery power is fed into the inverter.
- 3. The inverter can then supply power to the grid (export or no export), load, and auxiliary or smart load.
- 4. CT coil controls the export power.



3.6. Advanced Settings for Paralleling Inverters

To configure multi-inverter settings, click on the ADVANCE icon.



What this page displays:

- If the inverter operates as a master or a slave.
- Modbus Device ID 'Modbus SN' that must be unique for each inverter connected to the bus/wire.

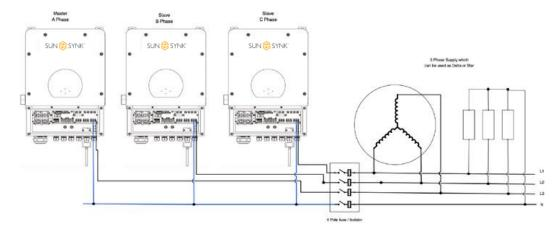
What you can do from this page:

- Set the inverter as a master or slave per bus/wire.
- Set the phase in which the inverter will be paralleled.
- Set the Modbus SN for

The Sunsynk parity inverter can be wired standalone or where more power is required it can be connected in parallel either single or 3 phase configuration. The maximum number of inverters that can be paralleled in a single phase utility grid is three (10.8kW, 16.5kW, and 26.4kW for the 3.6kW, 5.5kW, and 8.8 kW model, respectively) and the maximum number that can be paralleled in a three phase utility grid is nine (32.4kW, 49.5kW, and 79.2kW for the 3.6kW, 5.5kW, and 8.8 kW model, respectively).

To parallel six inverters in a three phase utility grid is necessary to set three inverters as master and three as slaves:

- Phase A: Master A and Slave A
- Phase B: Master B and Slave B
- Phase C: Master C and Slave C



For stability, all the batteries need to be connected in parallel. It is recommended a minimum cable size of 50mm diameter with fuse isolators to each inverter.

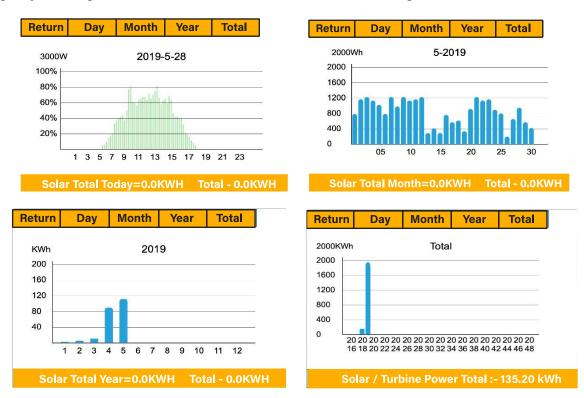
Each invert will require a fuse isolator with surge protection and each group circuit will require an RCD. If the batteries as supplying power to the main load during the outage then a change over switch will also be required or a split load can be used.

- The CT coils used to limit export power must only be connected to the master. Therefore, if six inverters are paralleled, three CT coils will be required.
- Connect a RJ45 communication cable between each inverter; the order is not important since both sockets are the same, so there is no IN or OUT.
- Each phase must only have one master and the others set to slave.
- Each inverter must have a unique Modbus number.
- The maximum length of the communication cables is 2 meters (do not exceed this value)
- All batteries must be connected in parallel and the MPPTs must be kept separate.

If you need further help please refer to the Sunsynk website where you will find training videos and Frequently Asked Questions www.sunsynk.com. From here you can also update the inverter operating system if required. In most cases, our inverters are fine as they are and no upgrades are needed.

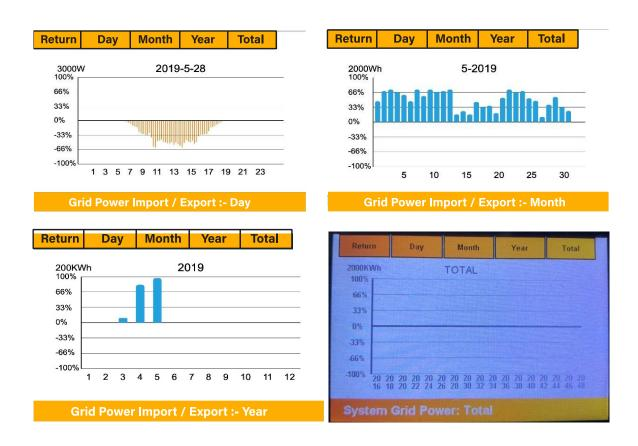
3.7. Solar Power Generated

This page shows the daily, monthly, yearly, and total solar power produced. Access this page by clicking on the 'Solar/Turbine' icon on the Home Page.



3.8. Grid Power

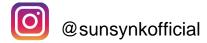
This page shows the Daily / Monthly / Yearly and total grid power export or consumed. Access this page by clicking on the 'Solar/Turbine' icon on the home page.



For more information, training videos, software upgrades, help line, forum please refer to http://www.sunsynk.com - Tech Support (Do not forget to register first on the website).







Sunsynk Limited & Global Tech China Ltd,

3 Floor, Wai Yip Industrial Building.

171 Wai Yip Street, Kwun Tong,

Kowloon, Hong Kong.

Tel. HK +852 2884 4318 Fax: +852 2884 4816

Tel. UK +44 151 528 9945

Tel. SA +27 1108 39837

sales@globaltech-china.com

Audio Training manuals on Apple Pod Cast and Spotify
Full training support, manuals and videos on www.sunsynk.com





Global Tech China Ltd

3rd Floor, Wai Yip Street Kwun Tong, Kowloon, Hong Kong Want to become a distributor? Or want to know more? Email us: sales@globaltech-china.com Our website: www.sunsynk.com GT website: www.globaltechchina.com

